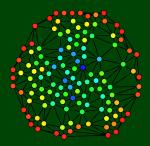
Lecture 18



Introduction to Programming Methods

CS 2: Introduction to Programming Methods

Graphs 1: What is a Graph? DFS and BFS



Where We've Been

- Essential ADTs: Lists, Stacks, Queues, Priority Queues, Heaps, Vanilla Trees, BSTs, Hash Tables
- Important Algorithms: Traversals, Sorting, "Divide and Conquer Algorithms"

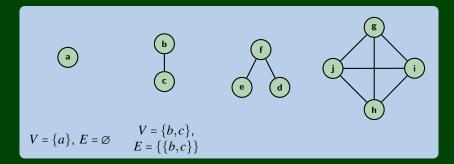
So, what's next?

Graphs and Graph Algorithms

A nearly universal data structure that will change the way you think about the world. (Seriously.)

Graphs are more common than all the other data structures combined (this is in part true, because they're a **generalization** of most of the other data structures).

A Graph is a Thingy...



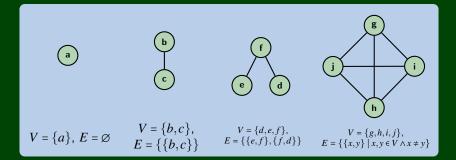
We call the circles vertices and the lines edges.

Definition (Graph)

A **Graph** is a pair, G = (V, E), where:

- V is a set of vertices, and
- *E* is a set of **edges** (pairs of vertices).

A Graph is a Thingy...



We call the circles vertices and the lines edges.

Definition (Graph)

A **Graph** is a pair, G = (V, E), where:

- V is a set of vertices, and
- *E* is a set of **edges** (pairs of vertices).

Graphs are an ADT?

We can think of graphs as an ADT with operations like x.isNeighbor(y), but it's not clear what should be included:

- x.reachableFrom(y)?
- x.shortestPathTo(y)?
- x.centrality()?
-

We will approach graphs differently:

- Graphs are an abstract concept that we can apply in different ways to the problem at hand.
- A "graph problem" is one that we can mathematically model as a graph...

Consider the following questions:

How can I allocate registers to variables in a program?

How popular am I?

What's the minimum amount of wire I have to use to connect all these homes?

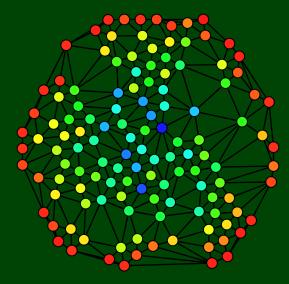
Just how does Google work?

Can I automatically tag the words of a sentence with their part of speech?

How do I make look-ups in databases quick at Facebook's scale?

Why Graphs? Finding Important People

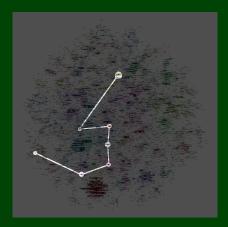
If this graph is a social network, who is most important? Who has the most influence?



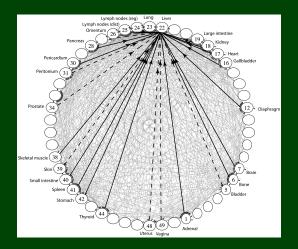
What is the cheapest/shortest/etc. flight from location A to B?



How do words associate with each other? How easy are words to confuse? How similar are spellings?




Where should we target cancer in a particular patient's body?



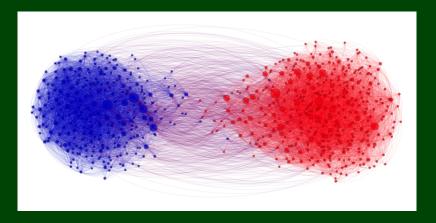
https://gigaom.com/2013/03/26/how-researchers-are-fighting-lung-cancer-using-pagerank/

How far am I from my friends? Why does my social network look clustered? Why are all my friends more popular than I am?




http://allthingsgraphed.com/public/images/facebook/facebook-friend-graph.png

What can we find out from political blog data? Who listens to whom?




http://allthingsgraphed.com/public/images/political-blogs-2004/left-right.png

What effect did Robin Williams have on the people around him?



http://allthingsgraphed.com/public/images/imdb/robin-williams-graph.png

What happens when veteran teachers leave school networks?



12

http://www.mentalmunition.com/2013/05/using-social-network-analysis-to-find.html

To model a problem with a graph, you need to make two choices

- **1** What are the vertices?
- 2 What are the edges?
- Maps
- The Internet
- Social Networks
- A Running Program
- A Chess Game
- Telephone Lines
- CS Courses

To model a problem with a graph, you need to make two choices

- **1** What are the vertices?
- 2 What are the edges?
- Maps

Vertices: regions; Edges: "is next to"

- The Internet
- Social Networks
- A Running Program
- A Chess Game
- Telephone Lines
- CS Courses

To model a problem with a graph, you need to make two choices

- **1** What are the vertices?
- 2 What are the edges?
- Maps
- Vertices: regions; Edges: "is next to"
- The Internet

Vertices: websites; Edges: "has a link to"

- Social Networks
- A Running Program
- A Chess Game
- Telephone Lines
- CS Courses

To model a problem with a graph, you need to make two choices

1 What are the vertices?

2 What are the edges?

Maps

Vertices: regions; Edges: "is next to"

The Internet

Vertices: websites; Edges: "has a link to"

Social Networks

Vertices: people; Edges: "is friends with"

- A Running Program
- A Chess Game
- Telephone Lines

CS Courses

To model a problem with a graph, you need to make two choices

1 What are the vertices?

2 What are the edges?

Maps

Vertices: regions; Edges: "is next to"

The Internet

Vertices: websites; Edges: "has a link to"

Social Networks

Vertices: people; Edges: "is friends with"

A Running Program

Vertices: methods; Edges: "calls"

A Chess Game

Telephone Lines

CS Courses

To model a problem with a graph, you need to make two choices

1 What are the vertices?

2 What are the edges?

Maps

Vertices: regions; Edges: "is next to"

The Internet

Vertices: websites; Edges: "has a link to"

Social Networks

Vertices: people; Edges: "is friends with"

A Running Program

Vertices: methods; Edges: "calls"

A Chess Game

Vertices: boards; Edges: "can move to"

Telephone Lines

CS Courses

To model a problem with a graph, you need to make two choices

1 What are the vertices?

2 What are the edges?

Maps

Vertices: regions; Edges: "is next to"

The Internet

Vertices: websites; Edges: "has a link to"

Social Networks

Vertices: people; Edges: "is friends with"

A Running Program

Vertices: methods; Edges: "calls"

A Chess Game

Vertices: boards; Edges: "can move to"

Telephone Lines

Vertices: houses; Edges: "telephone line between"

CS Courses

To model a problem with a graph, you need to make two choices

1 What are the vertices?

2 What are the edges?

Maps

Vertices: regions; Edges: "is next to"

The Internet

Vertices: websites; Edges: "has a link to"

Social Networks

Vertices: people; Edges: "is friends with"

A Running Program

Vertices: methods; Edges: "calls"

A Chess Game

Vertices: boards; Edges: "can move to"

Telephone Lines

Vertices: houses; Edges: "telephone line between"

CS Courses

Vertices: courses; Edges: "is a pre-requisite of" With these in mind, let's talk about more crucial definitions.

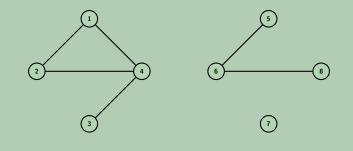
Definition (Connected Graph)

We say a graph is connected if for every pair of vertices, $u, v \in V$, there is a path from u to v.

Definition (Connected Graph)

We say a graph is connected if for every pair of vertices, $u, v \in V$, there is a path from u to v.

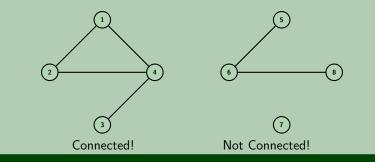
Intuitively, if we pick up the graph and shake it around, if anything isn't still in the air, then the graph isn't connected.



Definition (Connected Graph)

We say a graph is connected if for every pair of vertices, $u, v \in V$, there is a path from u to v.

Intuitively, if we pick up the graph and shake it around, if anything isn't still in the air, then the graph isn't connected.



A "Worklist"

A very common type of algorithm on graphs is a worklist algorithm.

The WorkList ADT:

WorkList ADT

| add(v) | Notifies the worklist that it must handle ${\bf v}$ |
|-----------------|---|
| next() | Returns the next vertex to work on |
| hasWork() | Returns true if there's any work left and false otherwise |

Importantly, we **do not care how** the worklist manages the work. (Okay, we do, but not when coming up with the algorithm.)

A "Worklist"

A very common type of algorithm on graphs is a worklist algorithm.

The WorkList ADT:

| MOTUTION UDI | orkList ADT | ist ADT |
|--------------|-------------|---------|
|--------------|-------------|---------|

| add(v) | Notifies the worklist that it must handle ${\bf v}$ |
|-----------------|--|
| next() | Returns the next vertex to work on |
| hasWork() | Returns true if there's any work left and false other- wise |

Importantly, we **do not care how** the worklist manages the work. (Okay, we do, but not when coming up with the algorithm.)

Worklist algorithms will always look like the following:

```
1 worklist = /* add initial work to worklist */
2 while (worklist.hasWork()) {
3     v = worklist.next();
4     doWork(v);
5 }
```

We said a graph is **connected** when there is a path between every pair of vertices. What if we don't **know** if a graph is connected?

Relatedly, we might ask the question:

Is a vertex w reachable (does there exist a path) from a vertex v?

We said a graph is **connected** when there is a path between every pair of vertices. What if we don't **know** if a graph is connected?

Relatedly, we might ask the question:

Is a vertex w reachable (does there exist a path) from a vertex v?

We could use this algorithm to find a path, do something with every node, search for a particular node, etc.

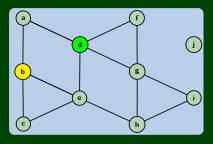
We said a graph is **connected** when there is a path between every pair of vertices. What if we don't **know** if a graph is connected?

Relatedly, we might ask the question:

Is a vertex w reachable (does there exist a path) from a vertex v?

We could use this algorithm to **find a path**, **do something** with every node, **search** for a particular node, etc.

```
1
   search(v) {
      worklist = [v];
2
3
      while (worklist.hasWork()) {
4
          v = worklist.next();
5
          doSomething(v);
6
          for (w : v.neighbors()) {
 7
             worklist.add(w);
8
9
10
```



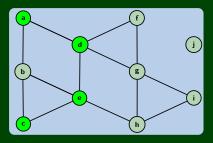
We said a graph is **connected** when there is a path between every pair of vertices. What if we don't **know** if a graph is connected?

Relatedly, we might ask the question:

Is a vertex w reachable (does there exist a path) from a vertex v?

We could use this algorithm to **find a path**, **do something** with every node, **search** for a particular node, etc.

```
1
   search(v) {
      worklist = [v];
2
3
      while (worklist.hasWork()) {
4
          v = worklist.next();
5
          doSomething(v);
6
          for (w : v.neighbors()) {
 7
             worklist.add(w);
8
9
10
```



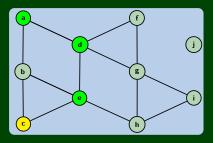
We said a graph is **connected** when there is a path between every pair of vertices. What if we don't **know** if a graph is connected?

Relatedly, we might ask the question:

Is a vertex w reachable (does there exist a path) from a vertex v?

We could use this algorithm to **find a path**, **do something** with every node, **search** for a particular node, etc.

```
1
   search(v) {
      worklist = [v];
2
3
      while (worklist.hasWork()) {
4
          v = worklist.next();
5
          doSomething(v);
6
          for (w : v.neighbors()) {
 7
             worklist.add(w);
8
9
10
```



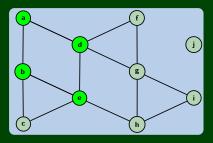
We said a graph is **connected** when there is a path between every pair of vertices. What if we don't **know** if a graph is connected?

Relatedly, we might ask the question:

Is a vertex w reachable (does there exist a path) from a vertex v?

We could use this algorithm to **find a path**, **do something** with every node, **search** for a particular node, etc.

```
1
   search(v) {
      worklist = [v];
2
3
      while (worklist.hasWork()) {
4
          v = worklist.next();
5
          doSomething(v);
6
          for (w : v.neighbors()) {
 7
             worklist.add(w);
8
9
10
```



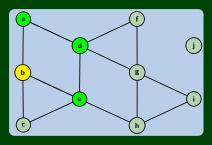
We said a graph is **connected** when there is a path between every pair of vertices. What if we don't **know** if a graph is connected?

Relatedly, we might ask the question:

Is a vertex w reachable (does there exist a path) from a vertex v?

We could use this algorithm to **find a path**, **do something** with every node, **search** for a particular node, etc.

```
1
   search(v) {
      worklist = [v];
2
3
      while (worklist.hasWork()) {
4
          v = worklist.next();
5
          doSomething(v);
6
          for (w : v.neighbors()) {
 7
             worklist.add(w);
8
9
10
```




We said a graph is **connected** when there is a path between every pair of vertices. What if we don't **know** if a graph is connected?

Relatedly, we might ask the question:

Is a vertex w reachable (does there exist a path) from a vertex v?

We could use this algorithm to **find a path**, **do something** with every node, **search** for a particular node, etc.

```
1
   search(v) {
      worklist = [v];
2
3
      while (worklist.hasWork()) {
4
          v = worklist.next();
5
          doSomething(v);
6
          for (w : v.neighbors()) {
 7
             worklist.add(w);
8
9
10
```



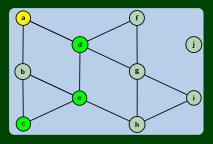
We said a graph is **connected** when there is a path between every pair of vertices. What if we don't **know** if a graph is connected?

Relatedly, we might ask the question:

Is a vertex w reachable (does there exist a path) from a vertex v?

We could use this algorithm to **find a path**, **do something** with every node, **search** for a particular node, etc.

```
1
   search(v) {
      worklist = [v];
2
3
      while (worklist.hasWork()) {
4
          v = worklist.next();
5
          doSomething(v);
6
          for (w : v.neighbors()) {
 7
             worklist.add(w);
8
9
10
```



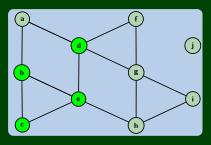
We said a graph is **connected** when there is a path between every pair of vertices. What if we don't **know** if a graph is connected?

Relatedly, we might ask the question:

Is a vertex w reachable (does there exist a path) from a vertex v?

We could use this algorithm to **find a path**, **do something** with every node, **search** for a particular node, etc.

```
1
   search(v) {
      worklist = [v];
2
3
      while (worklist.hasWork()) {
4
          v = worklist.next();
5
          doSomething(v);
6
          for (w : v.neighbors()) {
 7
             worklist.add(w);
8
9
10
```



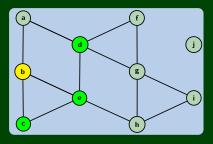
We said a graph is **connected** when there is a path between every pair of vertices. What if we don't **know** if a graph is connected?

Relatedly, we might ask the question:

Is a vertex w reachable (does there exist a path) from a vertex v?

We could use this algorithm to **find a path**, **do something** with every node, **search** for a particular node, etc.

```
1
   search(v) {
      worklist = [v];
2
3
      while (worklist.hasWork()) {
4
          v = worklist.next();
5
          doSomething(v);
6
          for (w : v.neighbors()) {
 7
             worklist.add(w);
8
9
10
```




We said a graph is **connected** when there is a path between every pair of vertices. What if we don't **know** if a graph is connected?

Relatedly, we might ask the question:

Is a vertex w reachable (does there exist a path) from a vertex v?

We could use this algorithm to **find a path**, **do something** with every node, **search** for a particular node, etc.

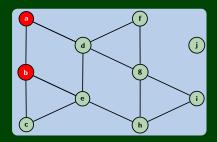
```
1
   search(v) {
      worklist = [v];
2
3
      while (worklist.hasWork()) {
4
          v = worklist.next();
5
          doSomething(v);
6
          for (w : v.neighbors()) {
 7
             worklist.add(w);
8
9
10
```



What Happened?

What Happened?

```
1
   search(v) {
2
      worklist = [v];
3
      while (worklist.hasWork()) {
4
          v = worklist.next();
5
          doSomething(v);
6
          for (w : v.neighbors()) {
             worklist.add(w);
8
9
10
   }
```



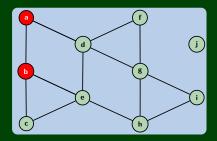
What Happened?

We started searching paths in the graph and eventually went back and between **a** and **b**. This happened, because there were **two distinct paths** between **a** and **b**: $a \rightarrow b$ and $a \rightarrow d \rightarrow e \rightarrow c \rightarrow b$

We followed the cycle in our graph!

What Happened?

```
1
   search(v) {
2
      worklist = [v];
3
      while (worklist.hasWork()) {
4
          v = worklist.next();
5
          doSomething(v);
6
          for (w : v.neighbors()) {
             worklist.add(w);
8
9
10
   }
```

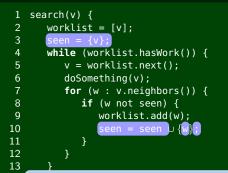


What Happened?

We started searching paths in the graph and eventually went back and between **a** and **b**. This happened, because there were **two distinct paths** between **a** and **b**: $a \rightarrow b$ and $a \rightarrow d \rightarrow e \rightarrow c \rightarrow b$

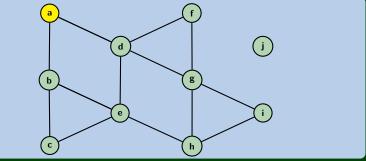
We followed the cycle in our graph!

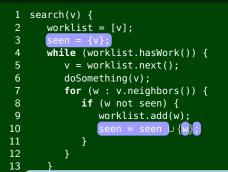
A Corollary: This wouldn't have happened on a tree! That is, we just **found an algorithm** to check for tree-ness!



14

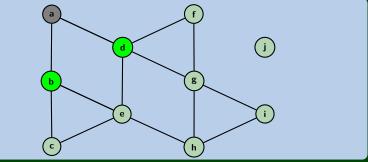
- insist that the worklist take care of duplicates, and
- 2 avoid feeding duplicates to the worklist

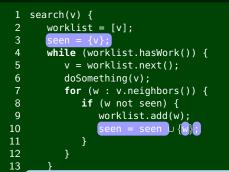




14

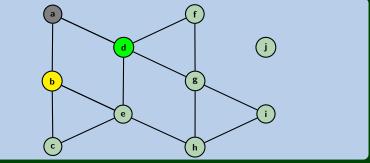
- insist that the worklist take care of duplicates, and
- 2 avoid feeding duplicates to the worklist






14

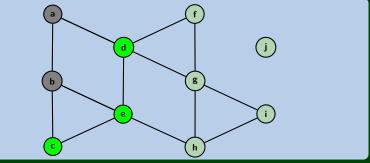
- insist that the worklist take care of duplicates, and
- 2 avoid feeding duplicates to the worklist






14

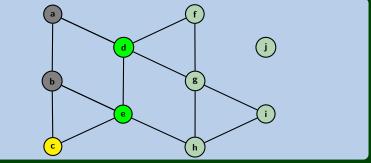
- insist that the worklist take care of duplicates, and
- 2 avoid feeding duplicates to the worklist






14

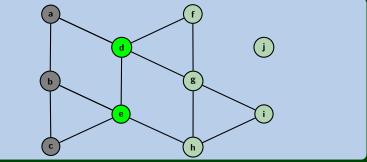
- insist that the worklist take care of duplicates, and
- 2 avoid feeding duplicates to the worklist






14

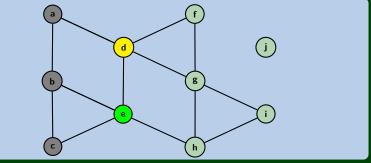
- insist that the worklist take care of duplicates, and
- 2 avoid feeding duplicates to the worklist






14

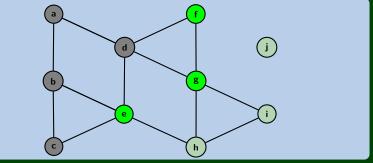
- insist that the worklist take care of duplicates, and
- 2 avoid feeding duplicates to the worklist






14

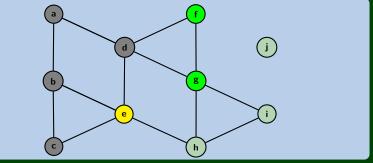
- insist that the worklist take care of duplicates, and
- 2 avoid feeding duplicates to the worklist






14

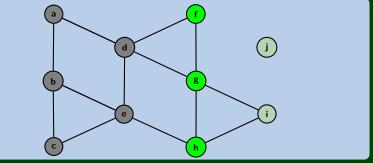
- insist that the worklist take care of duplicates, and
- 2 avoid feeding duplicates to the worklist






14

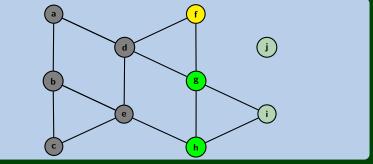
- insist that the worklist take care of duplicates, and
- 2 avoid feeding duplicates to the worklist

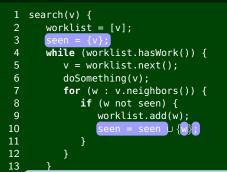




14

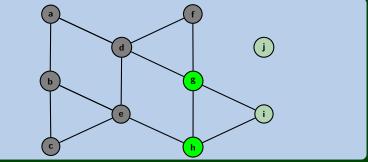
- insist that the worklist take care of duplicates, and
- 2 avoid feeding duplicates to the worklist






14

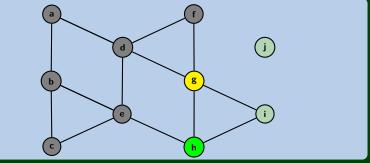
- insist that the worklist take care of duplicates, and
- 2 avoid feeding duplicates to the worklist






14

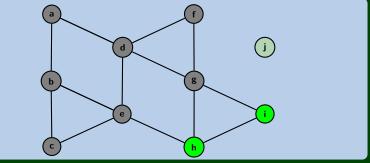
- insist that the worklist take care of duplicates, and
- 2 avoid feeding duplicates to the worklist






14

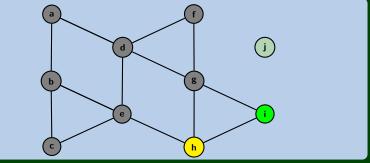
- insist that the worklist take care of duplicates, and
- 2 avoid feeding duplicates to the worklist






14

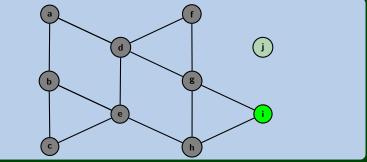
- insist that the worklist take care of duplicates, and
- 2 avoid feeding duplicates to the worklist






14

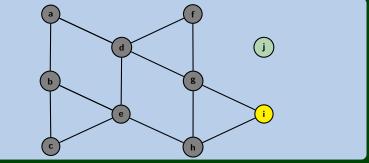
- insist that the worklist take care of duplicates, and
- 2 avoid feeding duplicates to the worklist






14

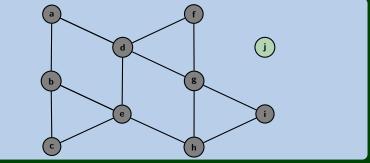
- 1 insist that the worklist take care of duplicates, and
- 2 avoid feeding duplicates to the worklist





14

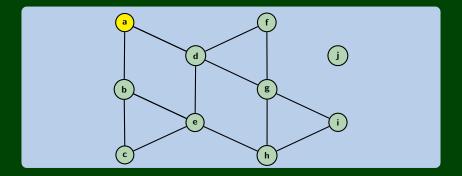
- insist that the worklist take care of duplicates, and
- 2 avoid feeding duplicates to the worklist



Okay, but we'd never actually use a SortedList. How about a Stack?

When we use a Stack:

- **1** This algorithm is called DFS (depth-first search)
- 2 We follow a path as far as possible, then back up
- 3 It can be written recursively



worklist

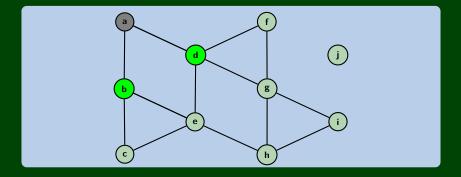
11

а

Okay, but we'd never actually use a SortedList. How about a Stack?

When we use a Stack:

- 1 This algorithm is called DFS (depth-first search)
- 2 We follow a path as far as possible, then back up
- 3 It can be written recursively



worklist ↓1

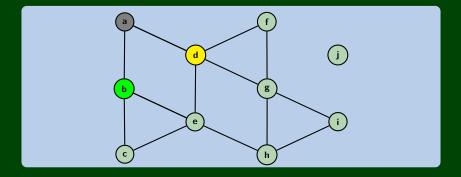
d

b

Okay, but we'd never actually use a SortedList. How about a Stack?

When we use a Stack:

- 1 This algorithm is called DFS (depth-first search)
- 2 We follow a path as far as possible, then back up
- 3 It can be written recursively



: {

19

worklist ↓↑

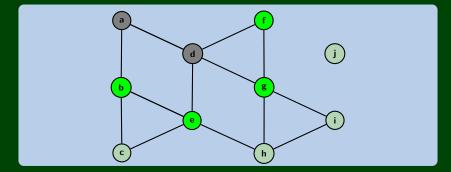
d

b

Okay, but we'd never actually use a SortedList. How about a Stack?

When we use a Stack:

- This algorithm is called DFS (depth-first search)
- 2 We follow a path as far as possible, then back up
- 3 It can be written recursively

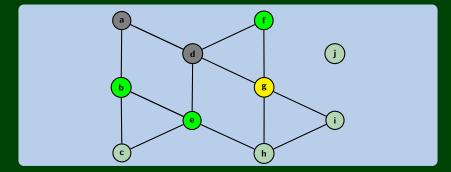


worklist ↓↑ 19

Okay, but we'd never actually use a SortedList. How about a Stack?

When we use a Stack:

- 1 This algorithm is called DFS (depth-first search)
- 2 We follow a path as far as possible, then back up
- It can be written recursively 3



worklist ↓1

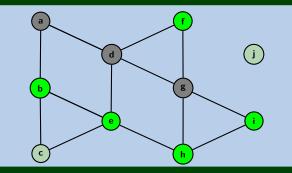
19

Okay, but we'd never actually use a SortedList. How about a Stack?

When we use a Stack:

- **1** This algorithm is called DFS (depth-first search)
- 2 We follow a path as far as possible, then back up
- 3 It can be written recursively



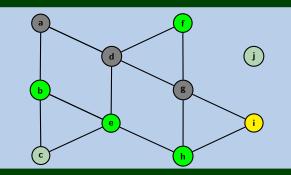


Okay, but we'd never actually use a SortedList. How about a Stack?

When we use a Stack:

- This algorithm is called DFS (depth-first search)
- 2 We follow a path as far as possible, then back up
- 3 It can be written recursively



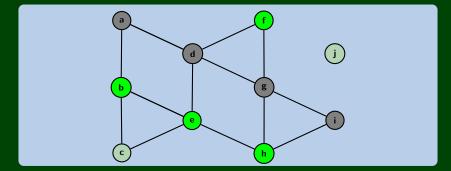


worklist

Okay, but we'd never actually use a SortedList. How about a Stack?

When we use a Stack:

- This algorithm is called DFS (depth-first search)
- 2 We follow a path as far as possible, then back up
- 3 It can be written recursively



worklist ↓↑

h

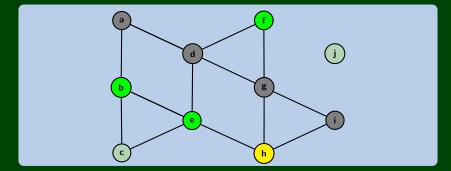
e

b

Okay, but we'd never actually use a SortedList. How about a Stack?

When we use a Stack:

- 1 This algorithm is called DFS (depth-first search)
- 2 We follow a path as far as possible, then back up
- It can be written recursively 3



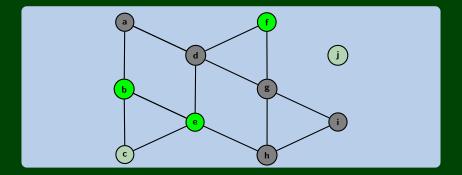
worklist

19

Okay, but we'd never actually use a SortedList. How about a Stack?

When we use a Stack:

- **1** This algorithm is called DFS (depth-first search)
- 2 We follow a path as far as possible, then back up
- 3 It can be written recursively



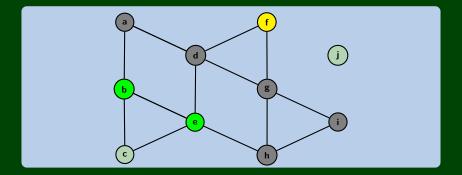
е

b

Okay, but we'd never actually use a SortedList. How about a Stack?

When we use a Stack:

- **1** This algorithm is called DFS (depth-first search)
- 2 We follow a path as far as possible, then back up
- 3 It can be written recursively



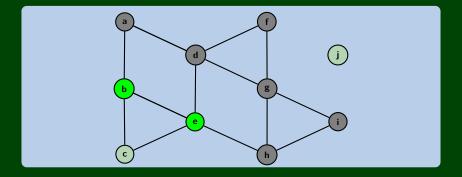
е

b

Okay, but we'd never actually use a SortedList. How about a Stack?

When we use a Stack:

- 1 This algorithm is called DFS (depth-first search)
- 2 We follow a path as far as possible, then back up
- 3 It can be written recursively



19

Okay, but we'd never actually use a SortedList. How about a Stack?

19

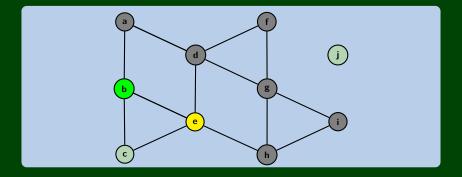
worklist

↓↑ e

b

When we use a Stack:

- 1 This algorithm is called DFS (depth-first search)
- 2 We follow a path as far as possible, then back up
- 3 It can be written recursively



Okay, but we'd never actually use a SortedList. How about a Stack?

19

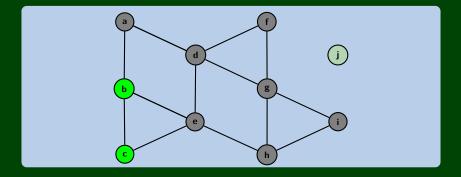
worklist

↓↑ c

b

When we use a Stack:

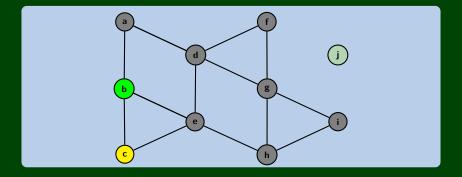
- 1 This algorithm is called DFS (depth-first search)
- 2 We follow a path as far as possible, then back up
- 3 It can be written recursively



Okay, but we'd never actually use a SortedList. How about a Stack?

When we use a Stack:

- 1 This algorithm is called DFS (depth-first search)
- 2 We follow a path as far as possible, then back up
- 3 It can be written recursively



worklist

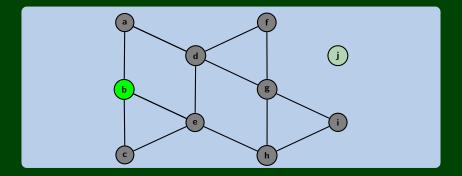
↓↑ c

b

Okay, but we'd never actually use a SortedList. How about a Stack?

When we use a Stack:

- **1** This algorithm is called DFS (depth-first search)
- 2 We follow a path as far as possible, then back up
- 3 It can be written recursively

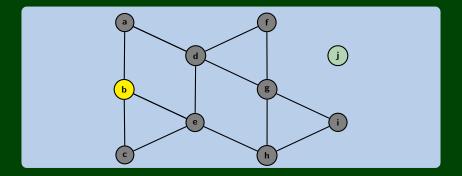


worklist ↓↑ □ b

Okay, but we'd never actually use a SortedList. How about a Stack?

When we use a Stack:

- **1** This algorithm is called DFS (depth-first search)
- 2 We follow a path as far as possible, then back up
- 3 It can be written recursively

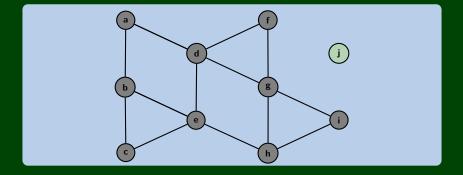


worklist ↓↑

Okay, but we'd never actually use a SortedList. How about a Stack?

When we use a Stack:

- **1** This algorithm is called DFS (depth-first search)
- 2 We follow a path as far as possible, then back up
- 3 It can be written recursively



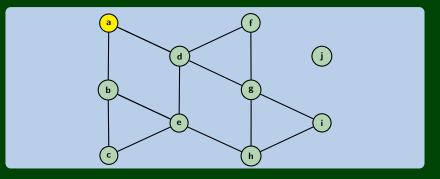
worklist ↓↑

Any reason we shouldn't use a Queue?

When we use a Queue:

- **1** This algorithm is called BFS (breadth-first search)
- 2 We increase our horizon away from the starting node

worklist ← a

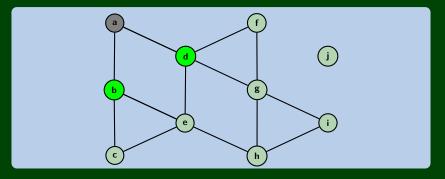


Any reason we shouldn't use a Queue?

When we use a Queue:

- **1** This algorithm is called BFS (breadth-first search)
- 2 We increase our horizon away from the starting node

worklist \leftarrow b d \leftarrow

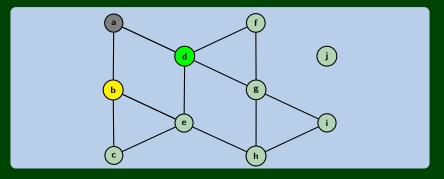


Any reason we shouldn't use a Queue?

When we use a Queue:

- **1** This algorithm is called BFS (breadth-first search)
- 2 We increase our horizon away from the starting node

worklist \leftarrow b d \leftarrow

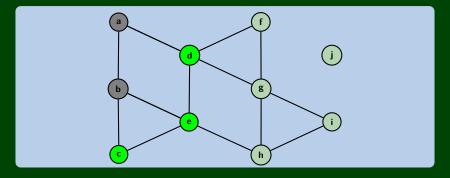


Any reason we shouldn't use a Queue?

When we use a Queue:

- **1** This algorithm is called BFS (breadth-first search)
- 2 We increase our horizon away from the starting node

worklist $\leftarrow d c e \leftarrow$

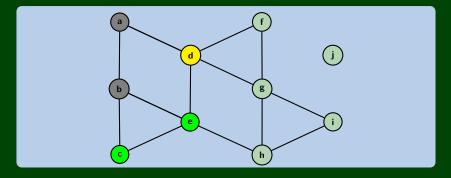


Any reason we shouldn't use a Queue?

When we use a Queue:

- **1** This algorithm is called BFS (breadth-first search)
- 2 We increase our horizon away from the starting node

worklist ← d c e ←

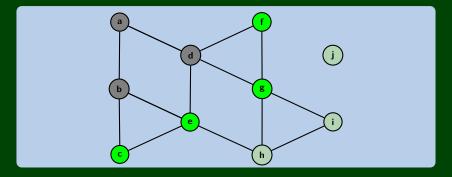


Any reason we shouldn't use a Queue?

When we use a Queue:

- **1** This algorithm is called BFS (breadth-first search)
- 2 We increase our horizon away from the starting node

worklist \leftarrow c e f g \leftarrow

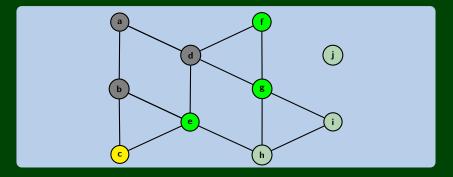


Any reason we shouldn't use a Queue?

When we use a Queue:

- **1** This algorithm is called BFS (breadth-first search)
- 2 We increase our horizon away from the starting node

worklist \leftarrow c e f g \leftarrow

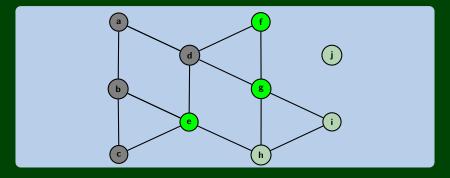


Any reason we shouldn't use a Queue?

When we use a Queue:

- **1** This algorithm is called BFS (breadth-first search)
- 2 We increase our horizon away from the starting node

worklist ← e f g ←

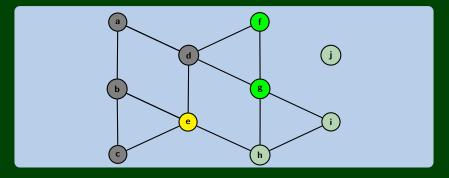


Any reason we shouldn't use a Queue?

When we use a Queue:

- **1** This algorithm is called BFS (breadth-first search)
- 2 We increase our horizon away from the starting node

worklist ← e f g ←

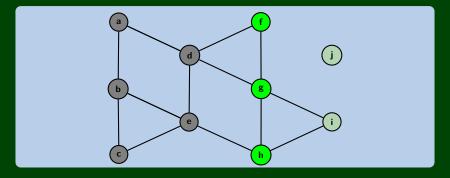


Any reason we shouldn't use a Queue?

When we use a Queue:

- **1** This algorithm is called BFS (breadth-first search)
- 2 We increase our horizon away from the starting node

worklist ← f g h ←

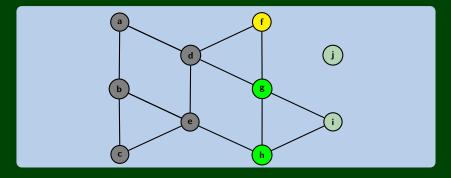


Any reason we shouldn't use a Queue?

When we use a Queue:

- **1** This algorithm is called BFS (breadth-first search)
- 2 We increase our horizon away from the starting node

worklist ← f g h ←

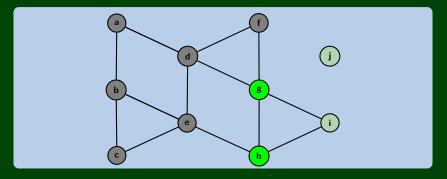


Any reason we shouldn't use a Queue?

When we use a Queue:

- **1** This algorithm is called BFS (breadth-first search)
- 2 We increase our horizon away from the starting node

worklist ← g h ←

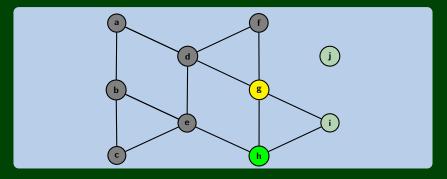


Any reason we shouldn't use a Queue?

When we use a Queue:

- **1** This algorithm is called BFS (breadth-first search)
- 2 We increase our horizon away from the starting node

worklist ← g h ←

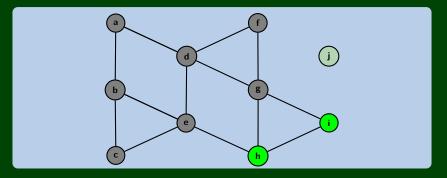


Any reason we shouldn't use a Queue?

When we use a Queue:

- **1** This algorithm is called BFS (breadth-first search)
- 2 We increase our horizon away from the starting node

worklist ← h i ←

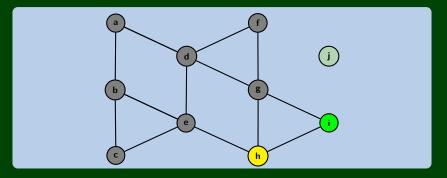


Any reason we shouldn't use a Queue?

When we use a Queue:

- **1** This algorithm is called BFS (breadth-first search)
- 2 We increase our horizon away from the starting node

worklist ← h i ↔



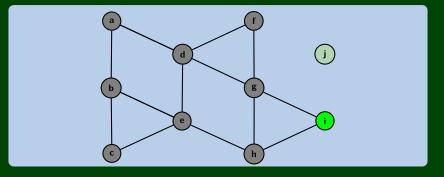
Any reason we shouldn't use a Queue?

When we use a Queue:

- **1** This algorithm is called BFS (breadth-first search)
- 2 We increase our horizon away from the starting node

worklist





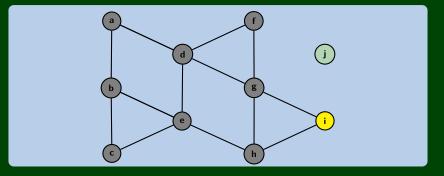
Any reason we shouldn't use a Queue?

When we use a Queue:

- **1** This algorithm is called BFS (breadth-first search)
- 2 We increase our horizon away from the starting node

worklist



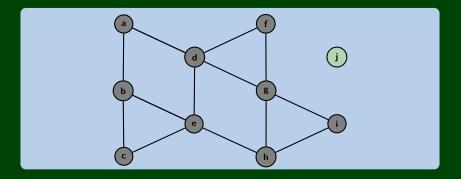


Any reason we shouldn't use a Queue?

When we use a Queue:

- **1** This algorithm is called BFS (breadth-first search)
- 2 We increase our horizon away from the starting node

worklist \leftarrow



Use A Dictionary!

```
search(v) {
   worklist = [v]:
   from = new Dictionary();
   from.put(v, null);
   while (worklist.hasWork()) {
      v = worklist.next();
      doSomething(v);
      for (w : v.neighbors()) {
         if (w not in from) {
            worklist.add(w);
            from.put(w, v);
      }
   return from;
}
```

```
findPath(v, w) {
   from = search(v);
   path = [];
   curr = w;
   while (curr != null) {
      path.add(0, curr);
      curr = from[curr];
   }
   return path;
}
```

Runtime

- Both algorithms visit all nodes in the connected component: |V|
- Both algorithms can visit a node once for each edge in the graph: |E|

So, BFS and DFS are $\mathcal{O}(|V| + |E|)$ (this is called "graph linear").

Space

- DFS: If the longest path has length p and the largest number of neighbors is n, then DFS stores at most pn vertices
- BFS: Consider a tree. BFS will hold the entire bottom level which is $\mathcal{O}(|V|)$.

Trade-Offs

- DFS has better space usage, but it might find a circuitous path
- BFS will always find the shortest path to a node, but it will use more memory

Iterative Deepening

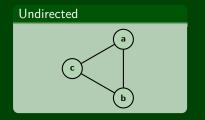
Iterative Deepening is a DFS that **bounds** the depth:

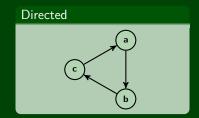
```
int depth = 1;
while (there are nodes to explore) {
    dfs(v, depth);
    depth++;
}
```

Since **most of the vertices are "leaves"**, this actually doesn't waste much time!

Generalizing Graphs: Direction & Edge Weight

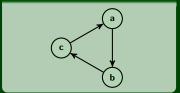
Undirected vs. Directed (do the edges have arrows?)



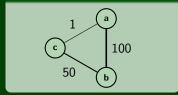


Weighted vs. Unweighted (do the edges have weights?)



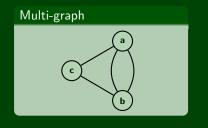


Weighted & Undirected

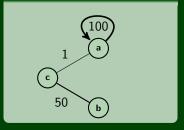


Generalizing Graphs: Multi-Edges

Simple vs. Multi (loops on vertices? multiple edges?)



Graph with Loops



These generalizations are all useful in different domains. We're going to talk a lot more about them over the next few lectures.

Next lecture, we'll be working mostly with directed graphs.

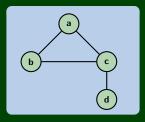
Back to counting edges. In a graph without multiple edges, if there are n vertices, there can be anywhere from 0 to n^2 edges.

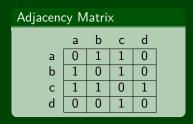
This is a very wide range. A graph with fewer edges is called **sparse** and one with closer to n^2 is called **dense**.

We already saw that graph traversal was $\mathcal{O}(|E|+|V|)$:

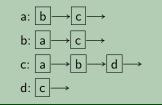
- On a sparse graph, that's $\mathcal{O}(|V|)$
- On a dense graph, that's $\mathcal{O}(|V|^2)$.

Graph Data Structures






Adjacency List a: b: а

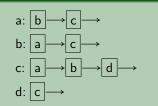


Adjacency Matrix Analysis

Adjacency Matrix



Adjacency List



Adjacency Matrix Properties

How long to...


- Get a vertex's out-edges? $\mathcal{O}(|V|)$
- Get a vertex's in-edges? $\mathcal{O}(|V|)$
- Check if an edge exists? O(1)
- Insert an edge? $\mathcal{O}(1)$
- Delete an edge? $\mathcal{O}(1)$

```
Space Requirements: O(|V|^2)
```

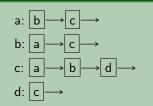
Adjacency Matrices are reasonable for dense graphs, but not otherwise.

Adjacency List Analysis

Adjacency Matrix



Adjacency List



Adjacency List Properties

How long to...

- Get a vertex's out-edges? $\mathcal{O}(d)$
- Get a vertex's in-edges? $\mathcal{O}(|E|)$
 - To fix this, keep a second adjacency list going the other way
- Check if an edge exists? $\mathcal{O}(d)$
- Insert an edge? $\mathcal{O}(1)$
- Delete an edge? $\mathcal{O}(d)$

```
Space Requirements: O(|V| + |E|)
```

Adjacency Lists should be your goto choice.